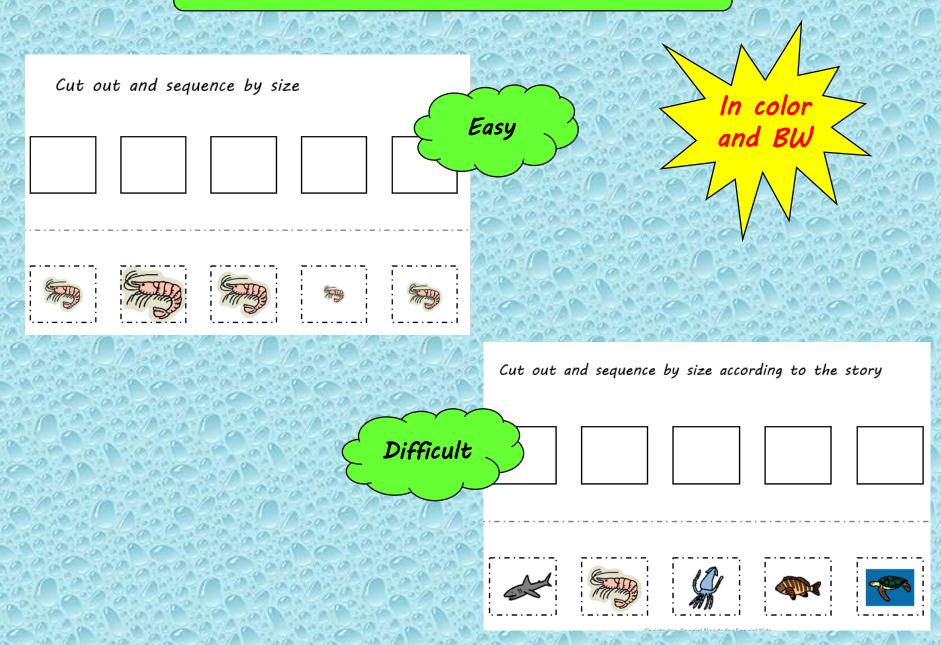



## Sequencing Activities



# Sorting Activities




# Story board and Circle Map







Cut apart pictures from the story that live in the ocean and place in the circle map on the previous page.

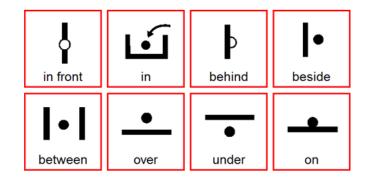


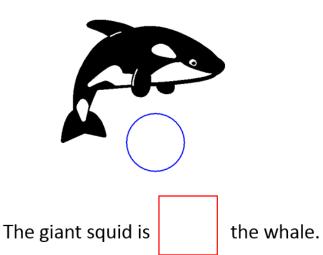
### Preposition book


#### Directions

- Have students cut out the pictures of the giant squids on page 12.
- Have students cut out prepositions on page 11.
- Glue correct preposition in square in sentence.
- Choose a picture of the squid to paste in the circle on each page.
- Optional: Color each page.
- Once done, staple or bind book together and students can practice reading where the squid is.


### Prepositions







### Comprehension Activities



#### Version 1:


Color the characters the giant squid met in the story  $\cdot$ 



Color the characters the giant squid met in the story.



### Power Point on Giant Squids



by Christa Joy Special Needs for Special Kids

Giant squids live deep in the ocean.



They can grow to tremendous sizes. Some have been measured at 43 feet long which is about the length of almost 2 tour busses.



So what eats these giant squids? The only know predator of this huge sea creature are sperm whales.

