

#### Table of Contents

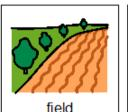
| page  | Activity                         |
|-------|----------------------------------|
| 4-5   | Vocabulary board                 |
| 6-9   | Animals in the field circle map  |
| 10-11 | Footprints in the snow           |
| 12-15 | Venn Diagram (scarecrow/snowman) |
| 16-17 | Scarecrow craft                  |
| 18    | Scarecrow labeling               |
| 19-21 | Color pictures of alone          |
| 22-25 | Comprehension check              |
| 26-27 | Terms of Use                     |


#### In a separate file:

- Feeling Lonely Social Story (PowerPoint)
- Directions and links to digital activities
- · Activities in black and white



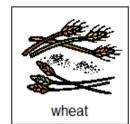
## scarecrow




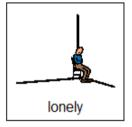


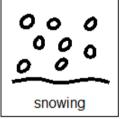






































Christa Joy, Special Needs for Special Kids
The Picture Communication Symbols © 1981–2018 by Tobii Dynavox. All Rights Reserved
Worldwide. Used with permission. Boardmaker® is a trademark of Tobii Dynavox


# This unit comes with a storyboard.


Storyboards are great for ALL students to assist with participation and engagement in group discussions.

Tips on how to use in the unit!!

Errorless version

Cut apart pictures and place in circle map about animals in the field.

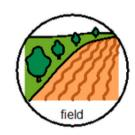















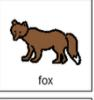







Cut apart pictures and place in circle map ONLY IF they were animals you would find in the field.





















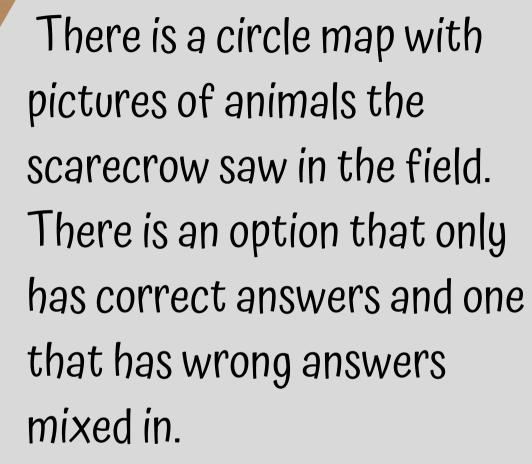


























#### **Matching Footprints**

Animals and people leave footprints in the snow. Match the following animals or people with their footprints.



Match the animal with the print on the previous page.

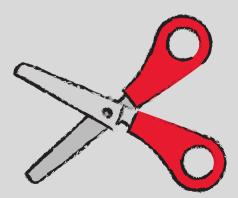


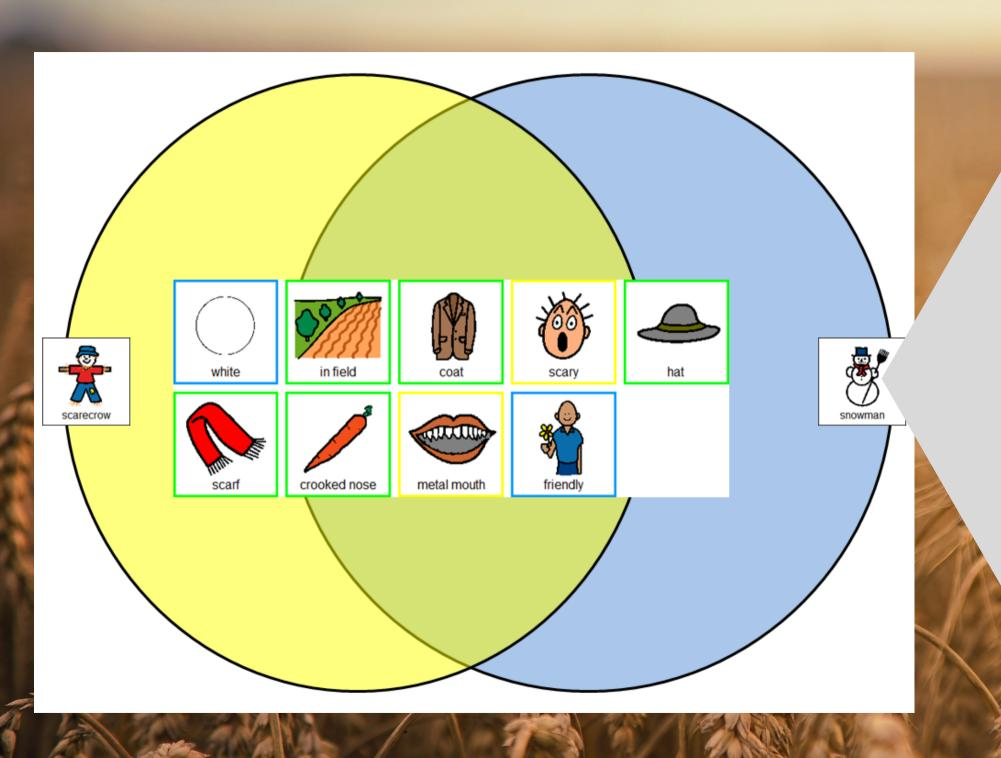
Students will identify the footprints the scarecrow saw in the snow.

Christa Joy, Special Needs for Special Kids
The Picture Communication Symbols © 1981–2018 by Tobii Dynavox. All Rights Reserved
Worldwide. Used with permission. Boardmaker® is a trademark of Tobii Dynavox



Christa Joy, Special Needs for Special Kids
The Picture Communication Symbols @1981–2018 by Tobii Dynavox. All Rights Reserved
Worldwide. Used with permission. Boardmaker® is a trademark of Tobii Dynavox





Students will complete a Venn Diagram comparing the scarecrow and the snowman. A color-coded option is included.





#### Scarecrow Craft

- Supplies (per student)
  - Solo cup
  - Cupcake liner
  - Straw
  - Torn pieces of construction paper or stickers
  - Yarn



- Place cupcake liner upside down and add glue
- Fill with pieces of yarn cut into 6-8 inch pieces

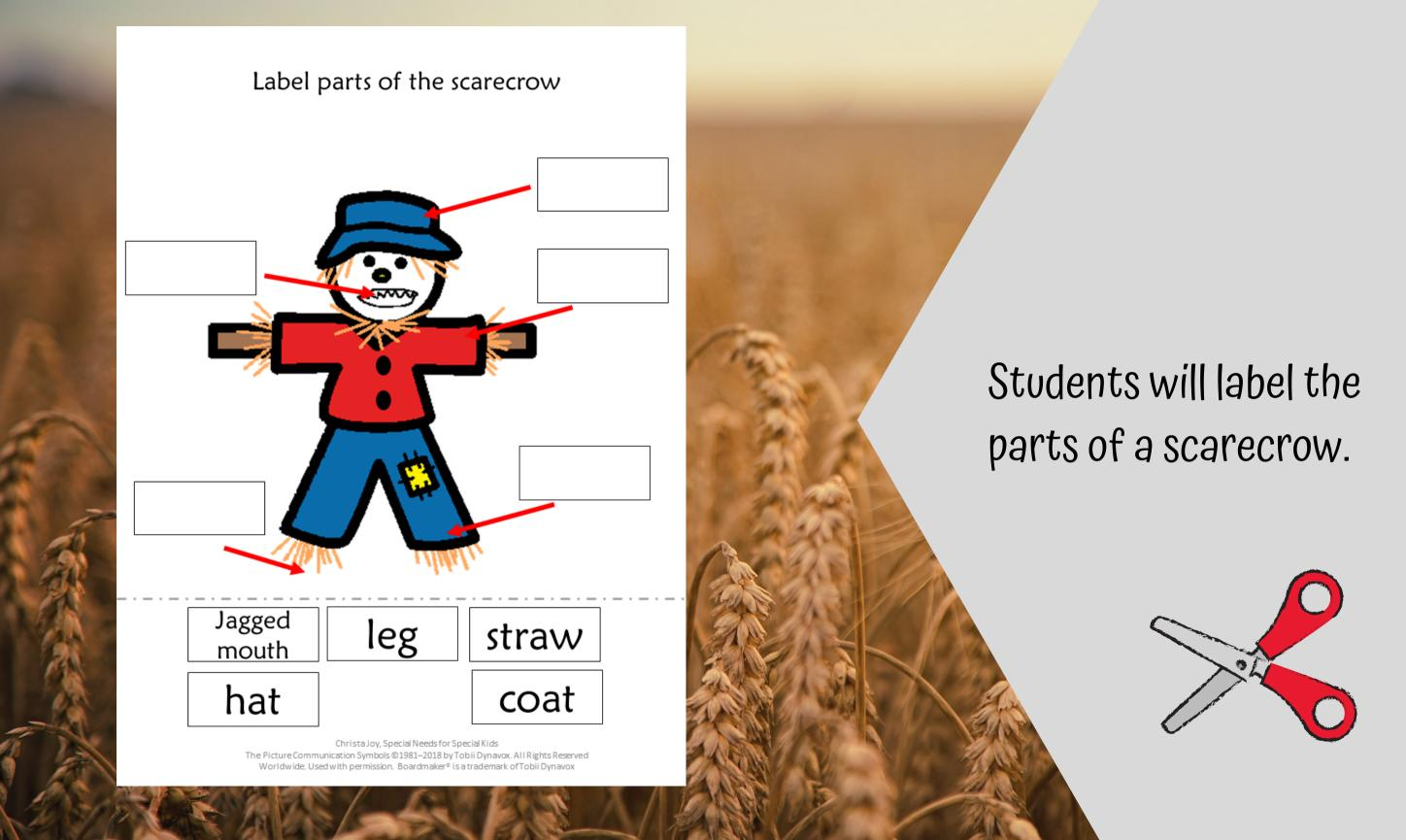


• Add more glue and stand cup up on top of yarn



Allow to dry







#### But, sometimes I feel lonely.



There is a 15 page social story about what it means to feel lonely using simple text and engaging photos.

It comes in a PowerPoint version you can edit if

needed.









Color in all the pictures that show someone alone.













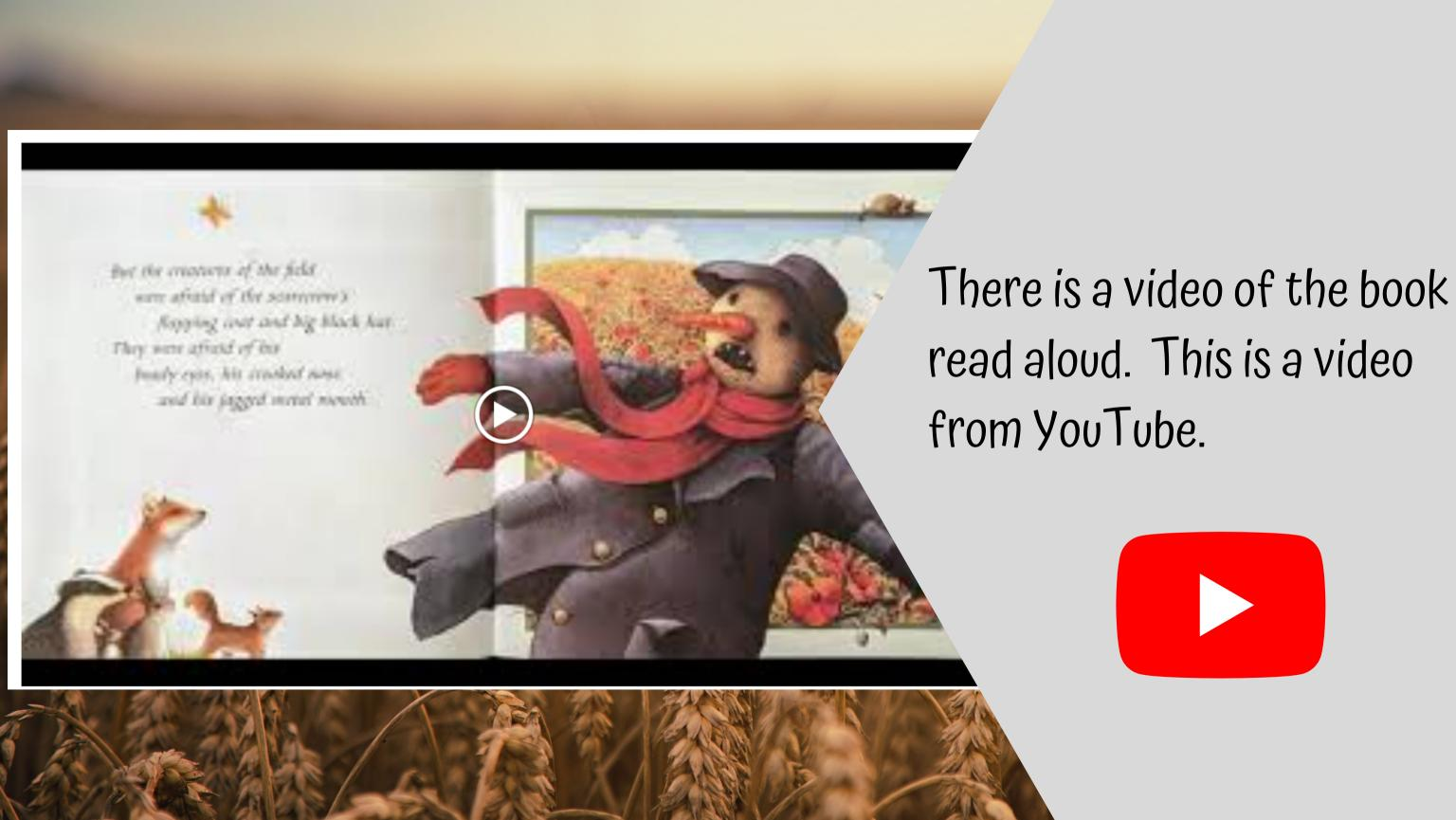




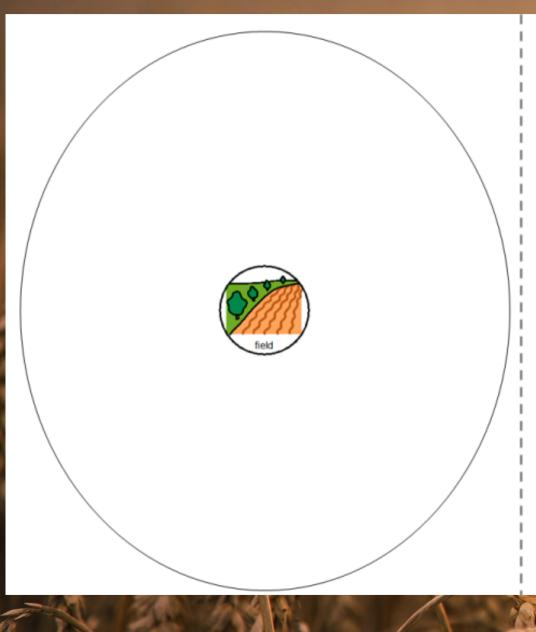


Students will color in pictures that show pictures of someone who is alone.

Christa Joy, Special Needs for Special Kids
The Picture Communication Symbols @1981–2018 by Tobii Dynavox. All Rights Reserved
Worldwide. Used with permission. Boardmaker® is a trademark of Tobii Dynavox




## Great for independent centers



Place pictures in circle map about animals in the fir
















There are digital versions of the activities included. Students click and drag the answers.

Christa Joy, Special Needs for Special Kids The Picture Communication Symbols © 1981–2018 by Tobili All Rights Reserved Worldwide. Used with permission. Boardmaker® is a trademark of Tobii Dyni

### Perfect for every learning level



Animals and people leave footprints in the snow. May the following animals or people with their footprints.



There are 2 sets, one that includes differentiation shown here.

Christa Joy, Special Needs for Special Kids The Picture Communication Symbols ©1981–2018 by Tobii Dy All Rights Reserved Worldwide. Used with permission. Boardmaker® is a trademark of Tobii Dynavo