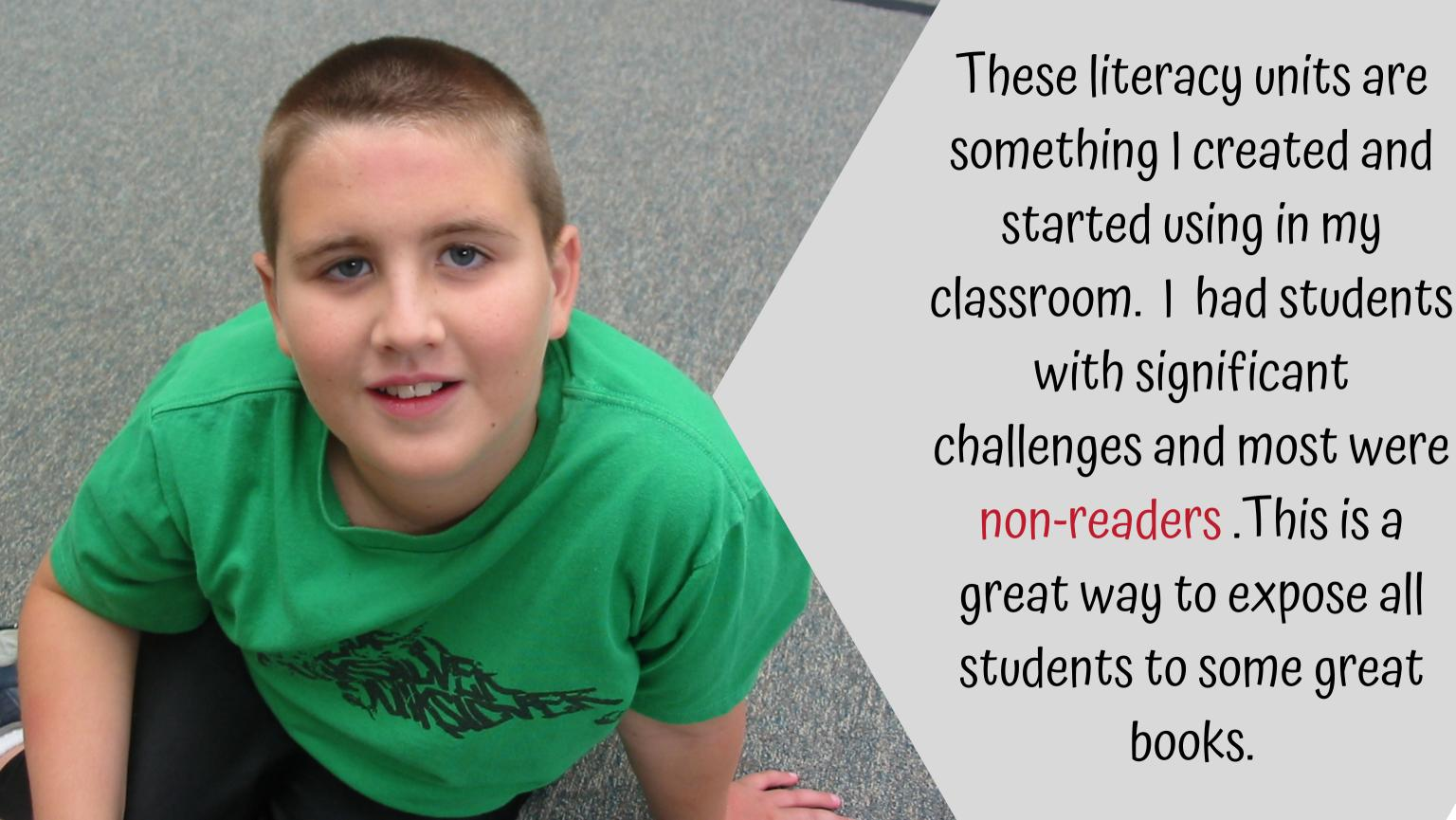




ALSO INCLUDES GOOGLE SLIDES



Jumanji Literacy Unit for Special Education

By
Christa Joy
Special Needs for Special Kids





Worksheet pages	Title
4-6	Story Board
7-12	Circle map on animals in the jungle
13-16	Sorting things that are real or imagined
17-20	Sorting things that are exciting or boring
21-25	Matching: Playing pieces to games
26-29	Writing prompt: Jumanji
30-31	Terms of Use

In a separate file, there are directions and links to digital versions of these activities.


This unit has 31 pages plus 12 google slides.

There are 5 activities to go with this book to last a full week of instruction.




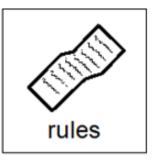
Christa Joy, Special Needs for Special Kids

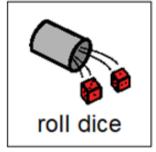






















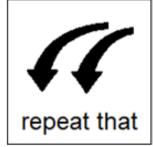
























This unit comes with a storyboard.

Storyboards are great for ALL students to assist with participation and engagement in group discussions.

Tips on how to use in the unit!!

What are some animals that live in the jungle?

Errorless option

Place pictures in the circle map showing animals that live in the jungle.























Christa Joy, Special Needs for Special Kids The Picture Communi Dynavox. All Rights Reserved Worldwide. Used with permission.





Cut out the pictures and place in the circle map on the previous page ONLY IF they are animals that live in the jungle.

























There is a circle map showing animals that live in a jungle. that There is an option that only has correct answers and one that has wrong answers mixed in.














Some things are exciting, and some things are boring. Sort the things on the next page into the correct column. Answer may vary.





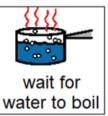















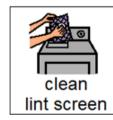












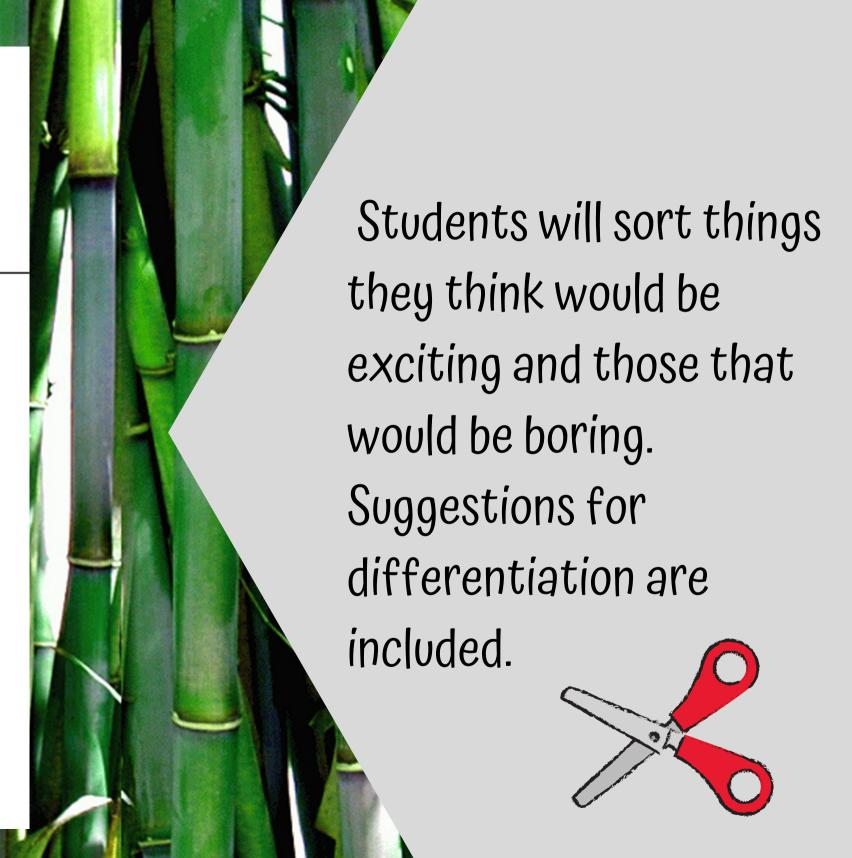






Christa Joy, Special Needs for Special Kid:

The Picture Communication Symbols ©1981–2019 by Tobii Dynavox. All Rights Reserved Worldwide. Used with permission. Boardmaker® is a trademark of Tobii Dynavox




Some parts of this book are real, and some were in the imagination of Judy and Peter. Sort the things from the book that were real and those that were not.


































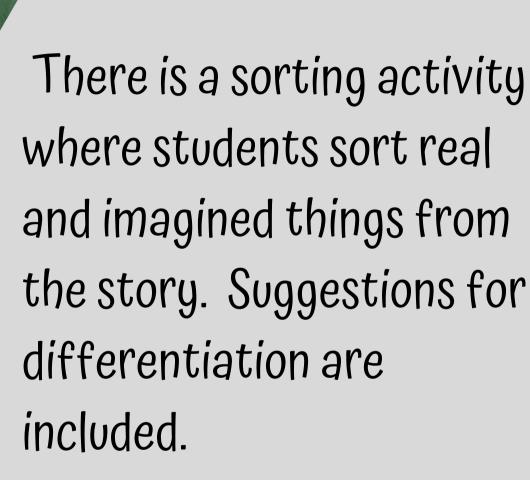















Look at each item used to play a certain game. Match the game to the playing piece. You can only use each game one time.



Students will match various playing pieces to the game they came from.

Match the game to the piece on the previous page. So, games have more then one piece, but you can only use each game one time.

Christa Joy, Special Needs for Special Kids
The Picture Communication Symbols © 1981–2018 by Tobii Dynavox, All Ri
Worldwide, Used with permission. Boardmaker® is a trademark of Tob

cards



marbles























Tobij Dynavox, All Rights Reserved Worldwide, Used with permission, Boardmaker® is a trademar

Students will write a story about playing a Jumanji game. This is an errorless activity that allows students to write their own story independently.



