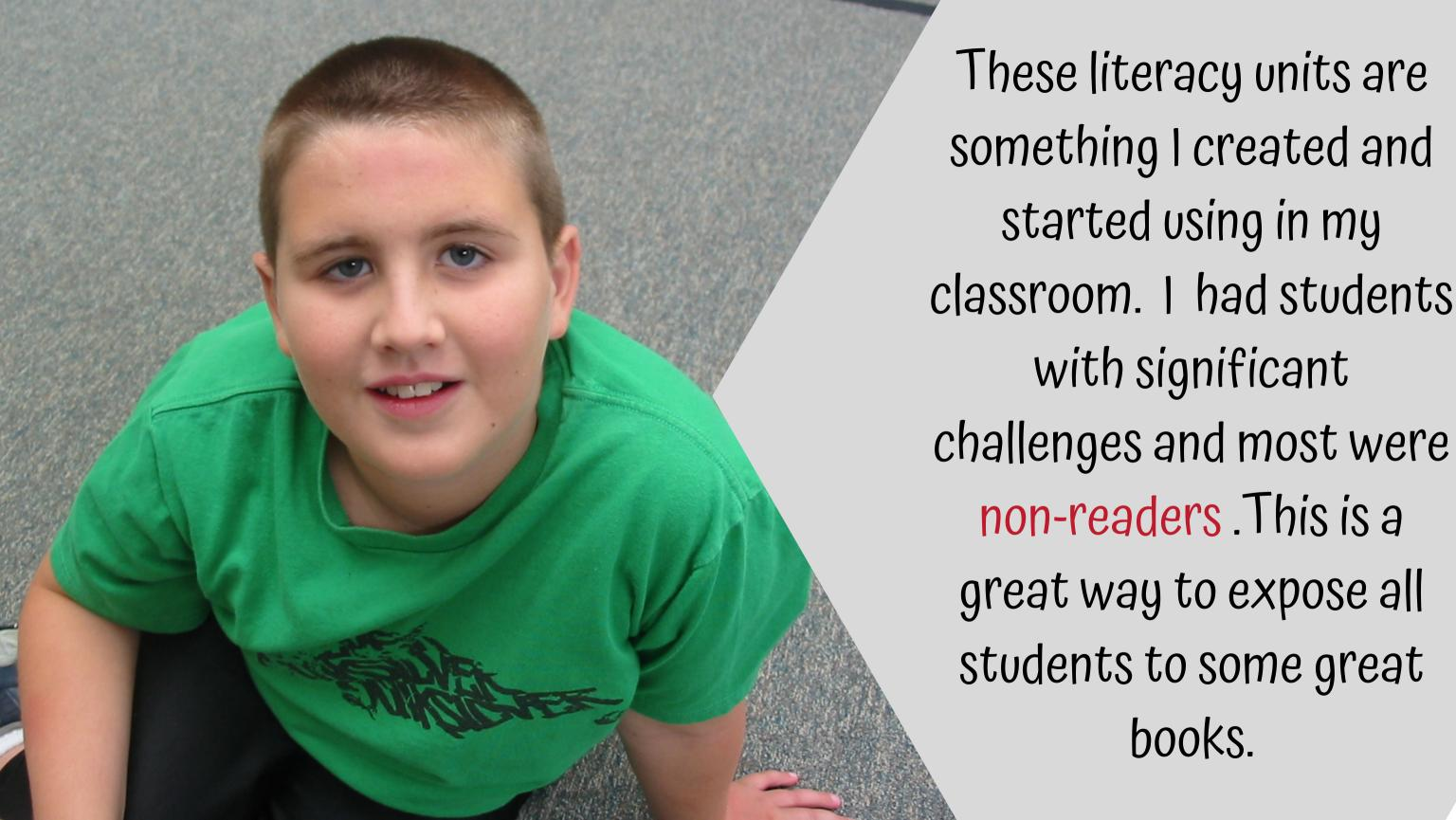


ALSO INCLUDES GOOGLE SLIDES



Heebie-Jeebie Jamobree Literacy Unit for Special Education

By Christa Joy Special Needs for Special Kids





Table of Contents


Worksheet pages	Title	
4-6	Story Board	
7-12	Circle map: Things at the jamboree	
13-15	Word map: jamboree	
16-19	Sorting things at a fair and at a jamboree	
20-23	Sort words that end in –ee and -oo	
24-27	Writing prompt: At the jamboree	
28-29	Terms of Use	

In a separate file, there are directions and links to digital versions of these activities.

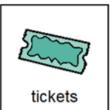
This unit has 29 pages plus 12 google slides.
There are 5 activities to


go with this book to last a full week of instruction.

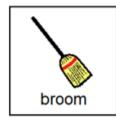



















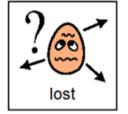


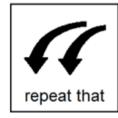






















Christa Joy, Special Needs for Special Kids
The Picture Communication Symbols © 1981–2018 by Tobii Dynavox. All Rights Reserved
Worldwide. Used with permission. Boardmaker® is a trademark of Tobii Dynavox

This unit comes with a storyboard.

Storyboards are great for ALL students to assist with participation and engagement in group discussions.

Tips on how to use in the unit!!

What did Sam and Daphne see at the jamboree.

errorless version

Cut out pictures and place in map on previous page showing things at the jamboree.


























Cut out pictures and place in map on previous page ONLY IF they were at the jamboree.













The Picture Communication Worldwide, Used with pe



















There is a circle map showing things Sam and Daphne saw at the jamboree.

2 options

- only has correct answers
- one that has wrong answers mixed in.

What is a jamboree?

There is a word map showing synonyms for the word jamboree. This is an errorless activity.


Sort the pictures on the next page into those that were at the Heebie-Jeebie Jamboree versus a normal fair or found at both.





























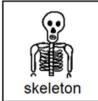












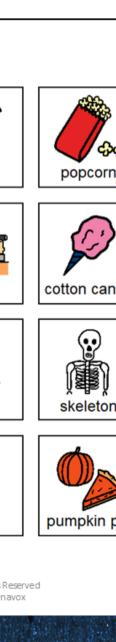


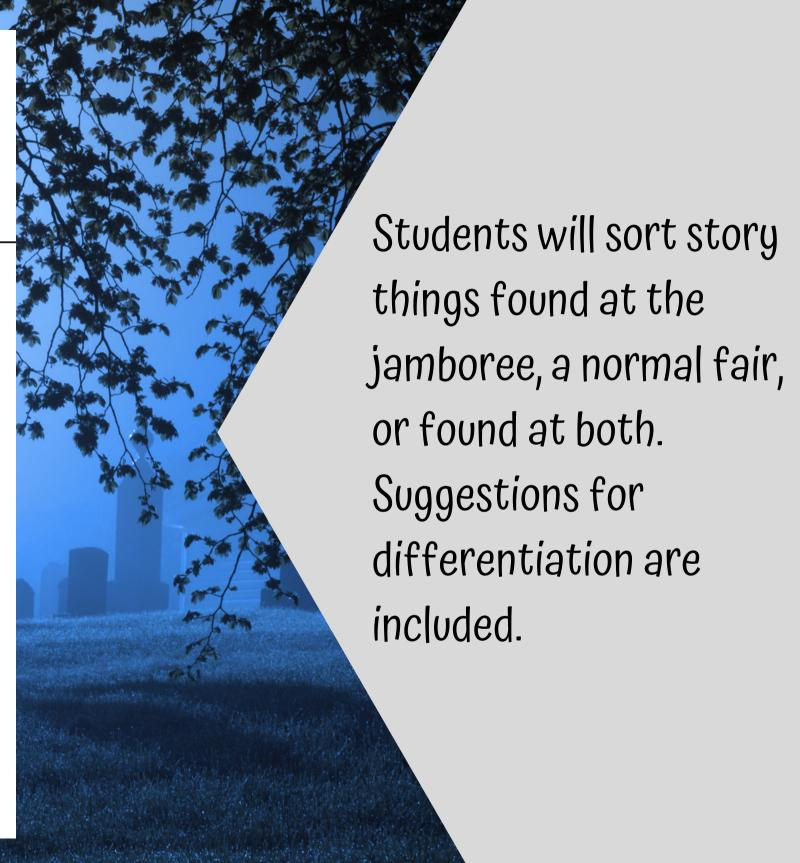


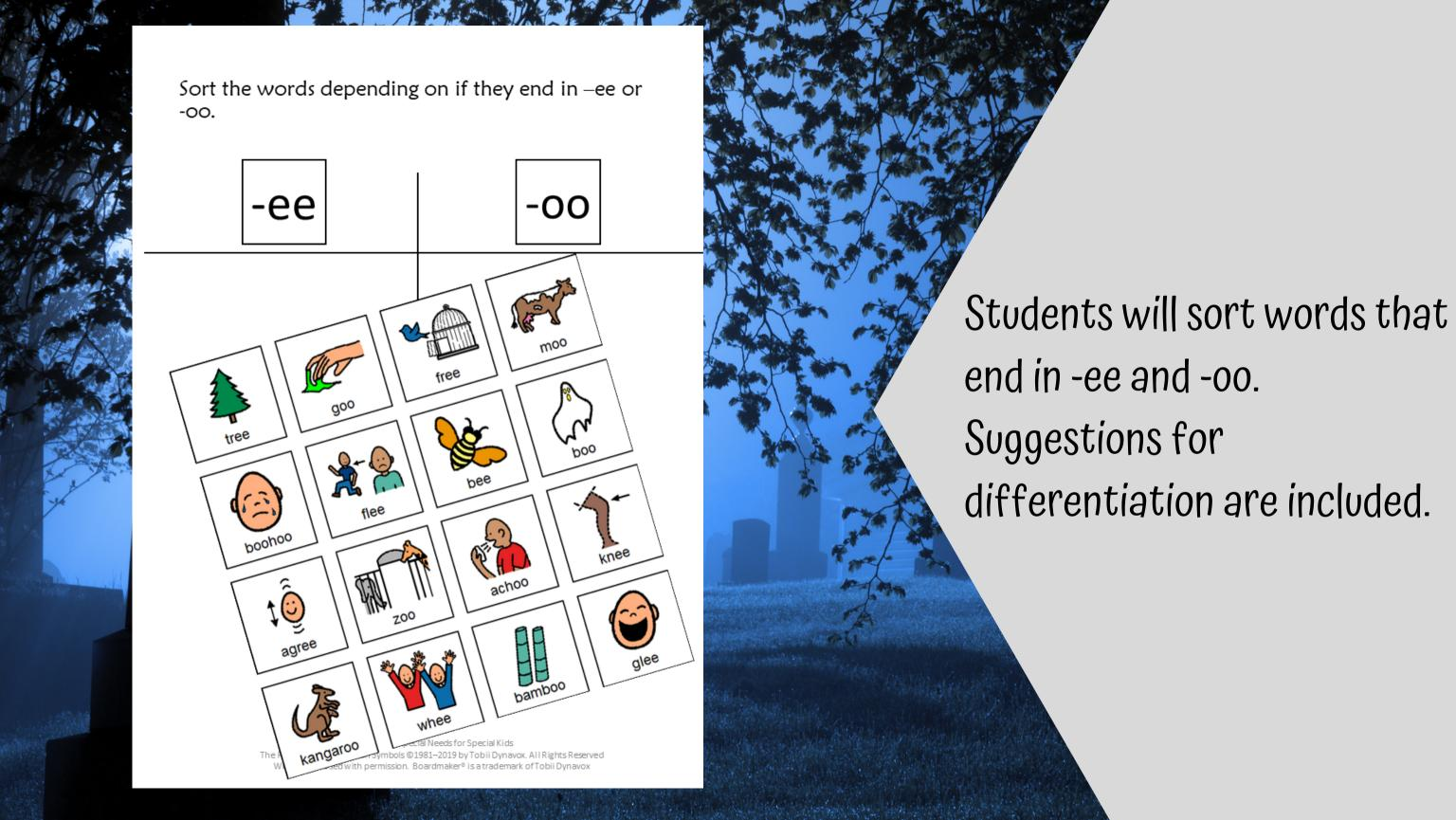


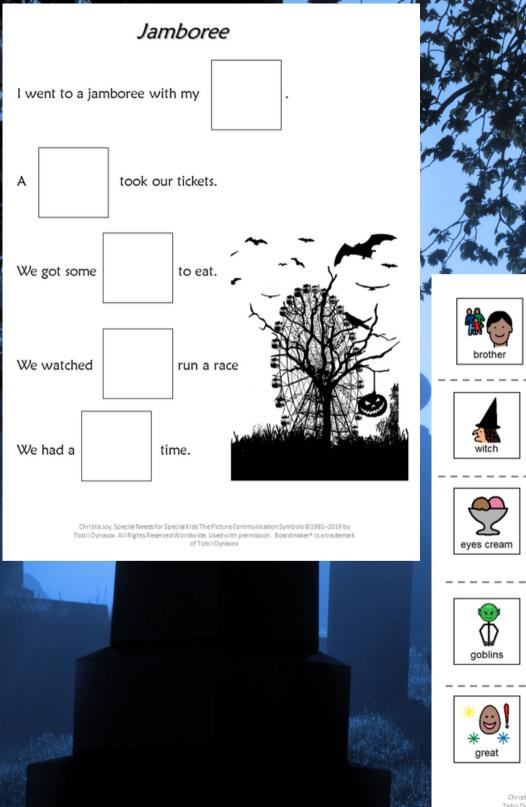








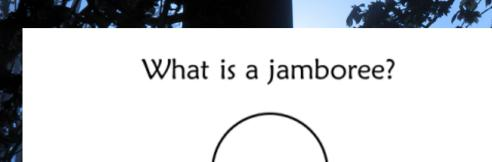


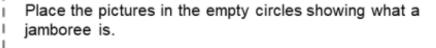




There is a writing prompt.
Students will write what they
think they would see at a
jamboree. This is an errorless
activity.

















There are digital versions of the activities included. Students click and drag the answers.

Christa Joy, Special Needs for Special Kids

The Picture Communication Symbols © 1981–2019 by Tobii Dynavox. All Rights Reserve
Worldwide. Used with permission. Boardmaker® is a trademark of Tobii Dynavox.

