**RODMAN PHILBRICK** 

223

eature

bonus

Preview

## Novel unit for Special Ed

27 activities



## Suggestions for Use

- I made this unit to go along with the book, Freak the Mighty by Rodman Philbrick.
- The thought is that you would be reading it aloud to your class at a rate of about 1 chapter per day.
- Be sure to give each student their own copy of the story board (pg. 7) to use while reading and discussing the story.
- Benefits of reading out loud, even to classes made up of severely affected students:
  - Teaches students to sit quietly even when there isn't something for them to do. This is such an important life skill. We all have to spend time sitting and listening to someone we are not that interested in at some point.
  - Parents will LOVE you. Not only will they be excited their child is being exposed to age appropriate material, but you are teaching them how to sit quietly, which will hopefully transfer to home as well.
  - Even with your lowest level learners, you will have 1 or 2 that will truly enjoy the story.
  - It can be a calming experience to sit and listen to the teacher read in a methodical way.

## Suggestions for Use

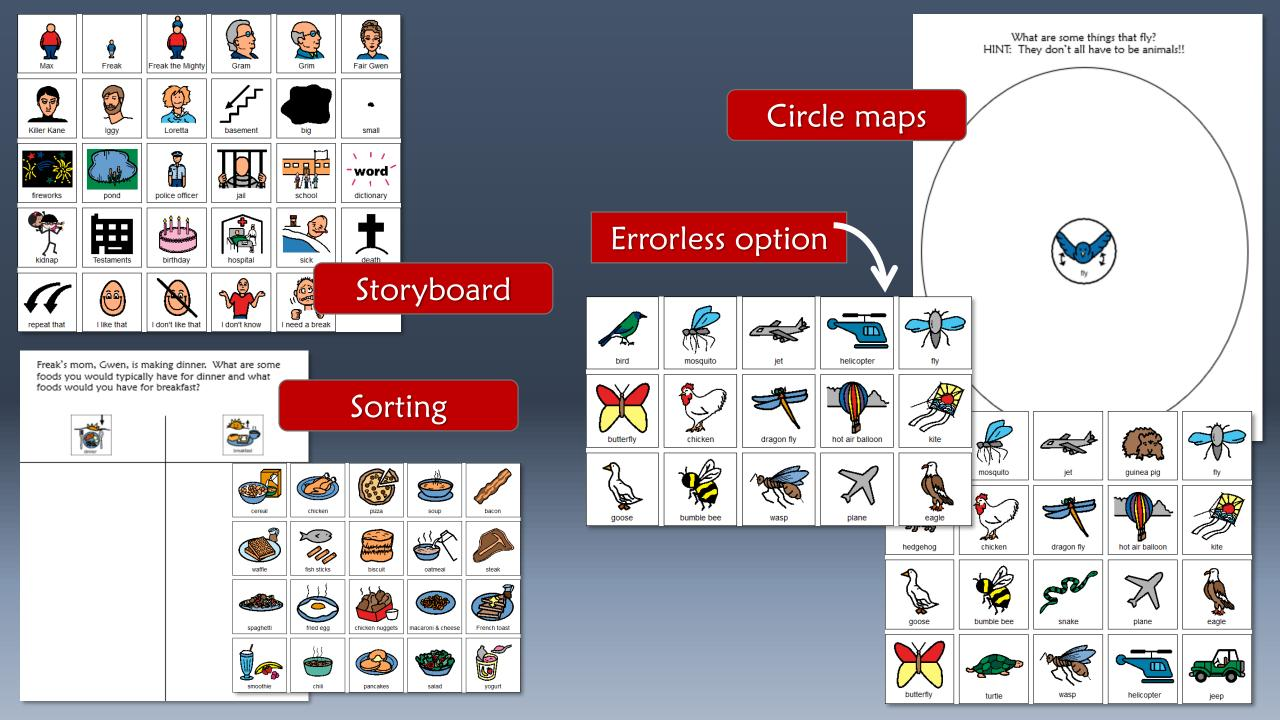
- For students who need more structure, place the number of post-it notes in front of him/her that corresponds to the number of pages you intend to read. Remove a post-it as you finish each page. The visual will help lessen their anxiety.
- You will find one or more activities for each chapter.
  You will still have plenty to choose from and find those that fit best with your students.
- Differentiation:
  - For any activity, you can quickly differentiate for your lower level learners by using a color coding technique.
  - If sorting, outline each sorting category a certain color and them outline the corresponding pictures the same color.
  - · Becomes a matching task.
- I purposefully did not include an assessment in this unit, because I did not feel that would be the goal of reading a higher level novel over such an extended period of time. Instead, you should be focused on shaping and teaching the behavior of sitting.

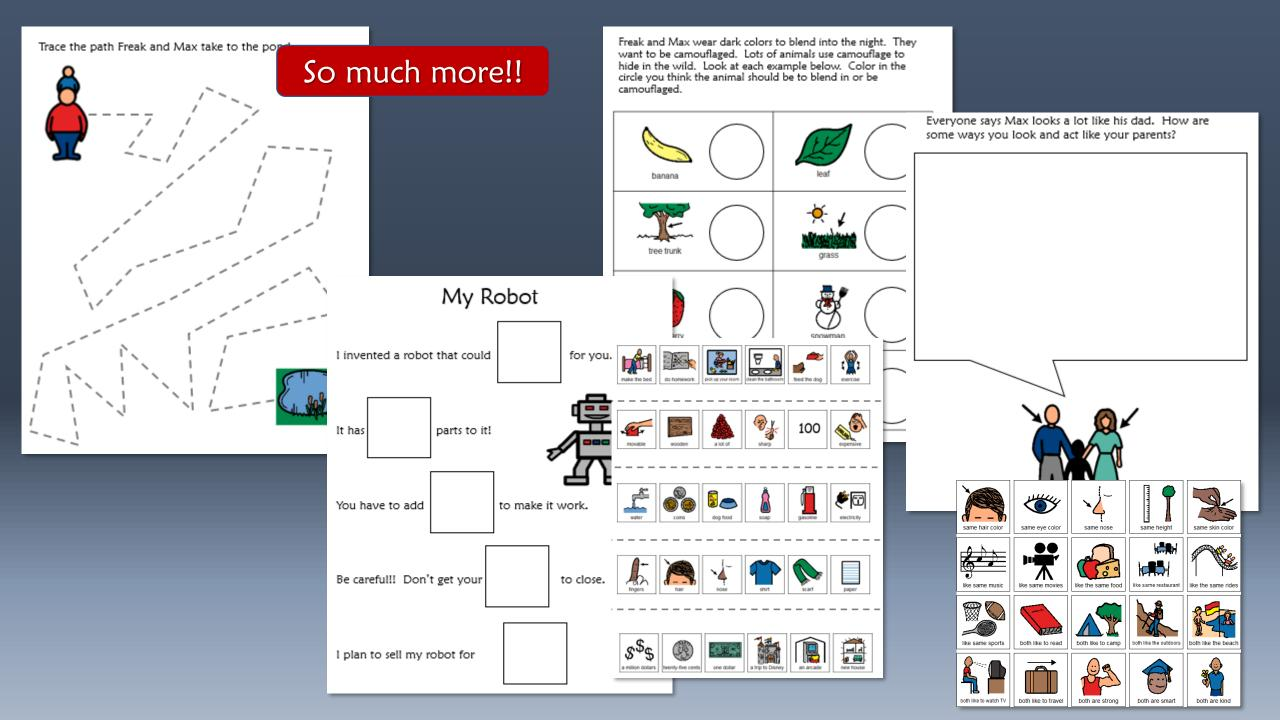
## Table of Contents

Worksheet pages	Title	Chapter
5-6	Suggestions for use	
7	Story board	
8	Title and Author	
9-10	Personal Space	1
11	Saying Hello	2
12-14	Things that fly	3
15-16	My Robot writing prompt	4
17-18	Sorting dinner vs breakfast foods	5
19-20	What to do if you are bullied	6
21	Trace the path Freak made Max take	7
22-24	Things you do in the summer	8
25	Secrets ok to keep	9
26	The best camouflage color	10
27-28	Finding the rightful owner	11
29-31	School supplies	12
32-33	Ways to calm down	13
34-37	I promise social story	14

Worksheet pages	Title	Chapter
38-39	The Best Gift Ever	15
40-41	Family resemblance	16
42-43	Sometimes things are not fair	17
44-45	Things that make you scared	18
46-48	What does perseverance look like?	19
49-51	What makes someone a hero?	20
52-53	Crime: yes or no	21
54-55	The stone age	22
56-57	Help Max find his way to the hospital	23
58-60	Things you find in a hospital	23
61-62	Dealing with bad news	24
63-64	I remember writing prompt	25
65	Other units	extra
66-67	Terms of Use	

27 Activities





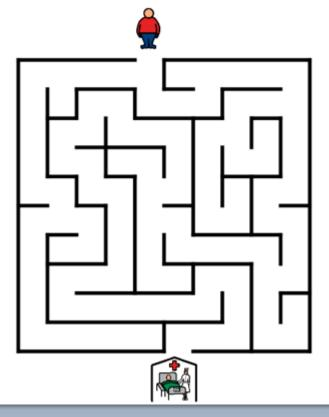
Freak and Max return the purse they found to its owner, Loretta. Imagine you found the objects on the next page. Match them up with the person who most likely lost it.



Killer Kane is back in jail where he belongs. But not every bad thing is considered a crime. Which of the following do you think are crimes and deserve jail, and which do not?



Help Max find his way to Freak in the hospital.



More activities than you will need.... So, you can pick and choose what will work best and use it year after year even with the same students!!