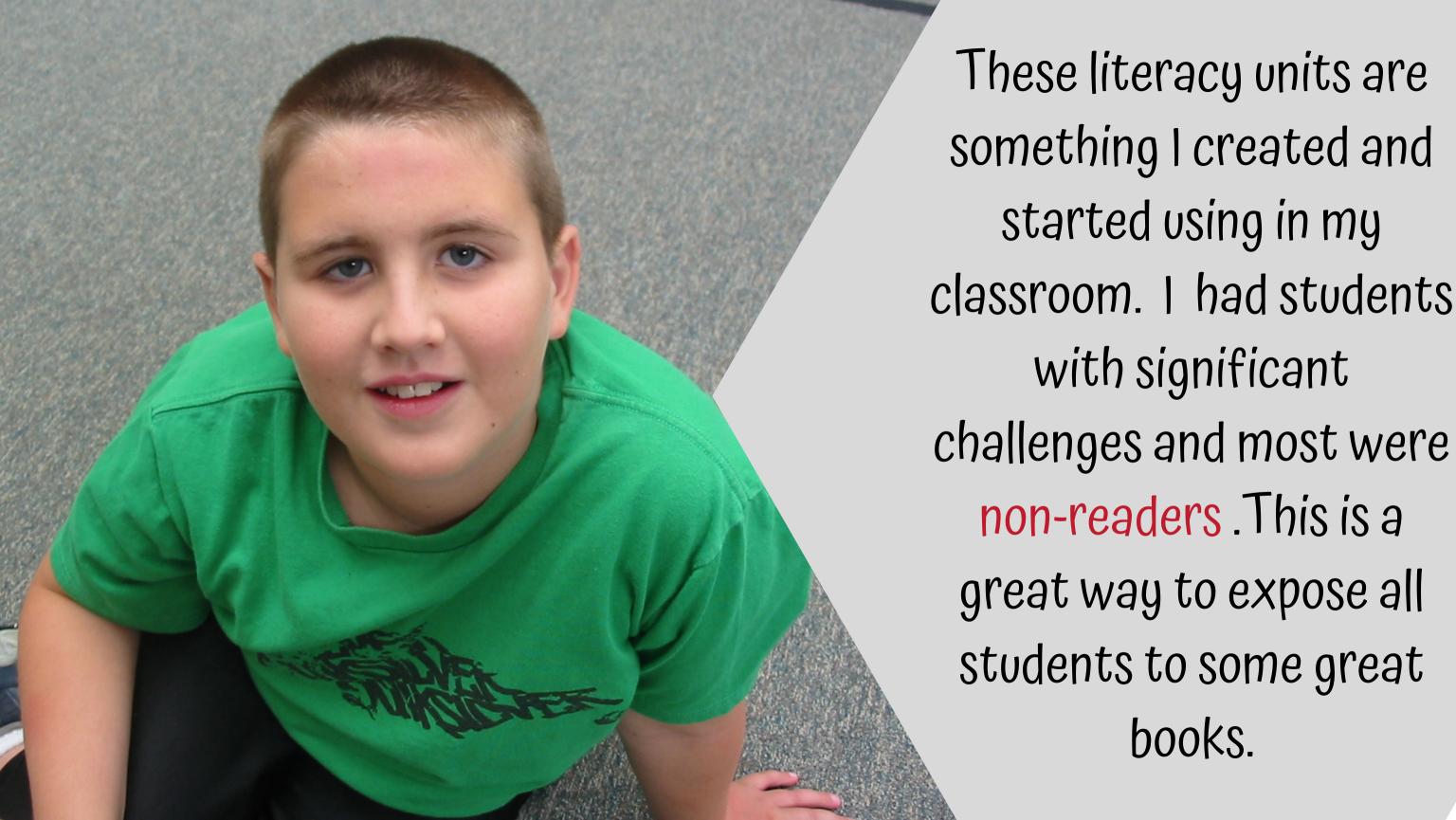


ALSO INCLUDES GOOGLE SLIDES



Color version

Busy Spring

Literacy Unit for Special Education

By
Christa Joy
Special Needs for Special Kids





Table of Contents

Worksheet pages	Title
4-5	Story Board
6-9	Circle map: spring waking up
10-12	Spring metaphors
13-15	Spring personification
16-20	Lifecycles
21-23	Writing prompt: Busy Spring
24-25	Terms of Use

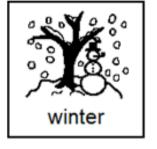
In separate files:


- · Directions and links to digital version
- · Activities in black and white

This unit has 33 pages plus 18 google slides. There are 6 activities to go with this book to last a full week of instruction.

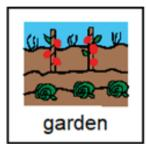
There are 2 separate files, one in color and one in black and white.

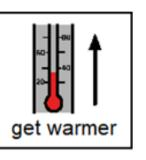
Christa Joy, Special Needs for Special Kids







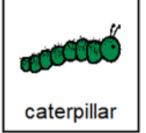





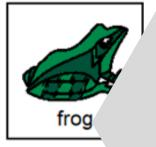


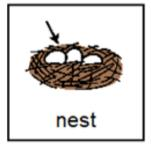





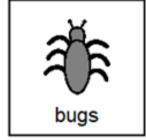


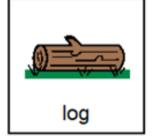





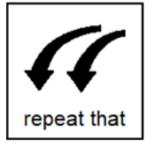





















This unit comes with a storyboard.

Storyboards are great for ALL students to assist with participation and engagement in group discussions.

Tips on how to use in the unit!!

What are some signs spring is waking up?

Errorless version

Place some things in the circle map about spring waking























Place the following on the previous page ONLY IF they are signs spring is waking up.






























There is a circle map showing some ways spring wakes up. There is an option that only has correct answers and one that has wrong answers mixed in.












Find the two things being compared in each metaphor below.



Christa Joy, Special Needs for Special Kids
The Picture Communication Symbols ©1981–2021by Tobii Dynavox. All Rights Reserved
Worldwide. Used with permission. Boardmaker® is a trademark of Tobii Dynavox



Match the pictures with the metaphors.

















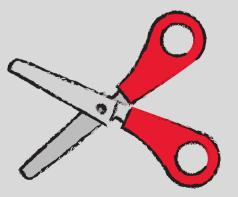









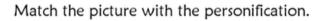
There are metaphors in this book. In this activity, students will find the two things being compared in each metaphor. Colorcoding can be added for differentiation.



Match the picture that goes best with each example of personification.



The Picture Communication Symbols @1981–2021by Tobii Dynavox. All Rights Re Worldwide. Used with permission. Boardmaker® is a trademark of Tobii Dyna













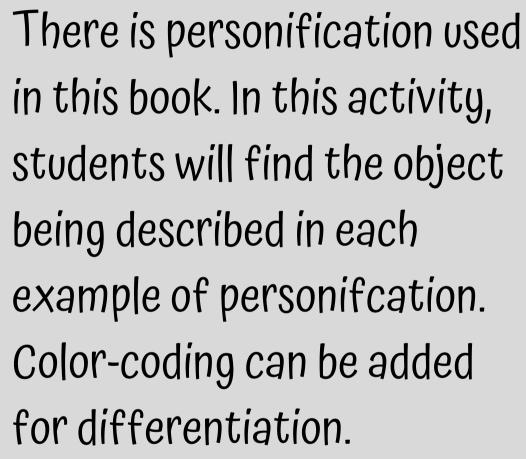




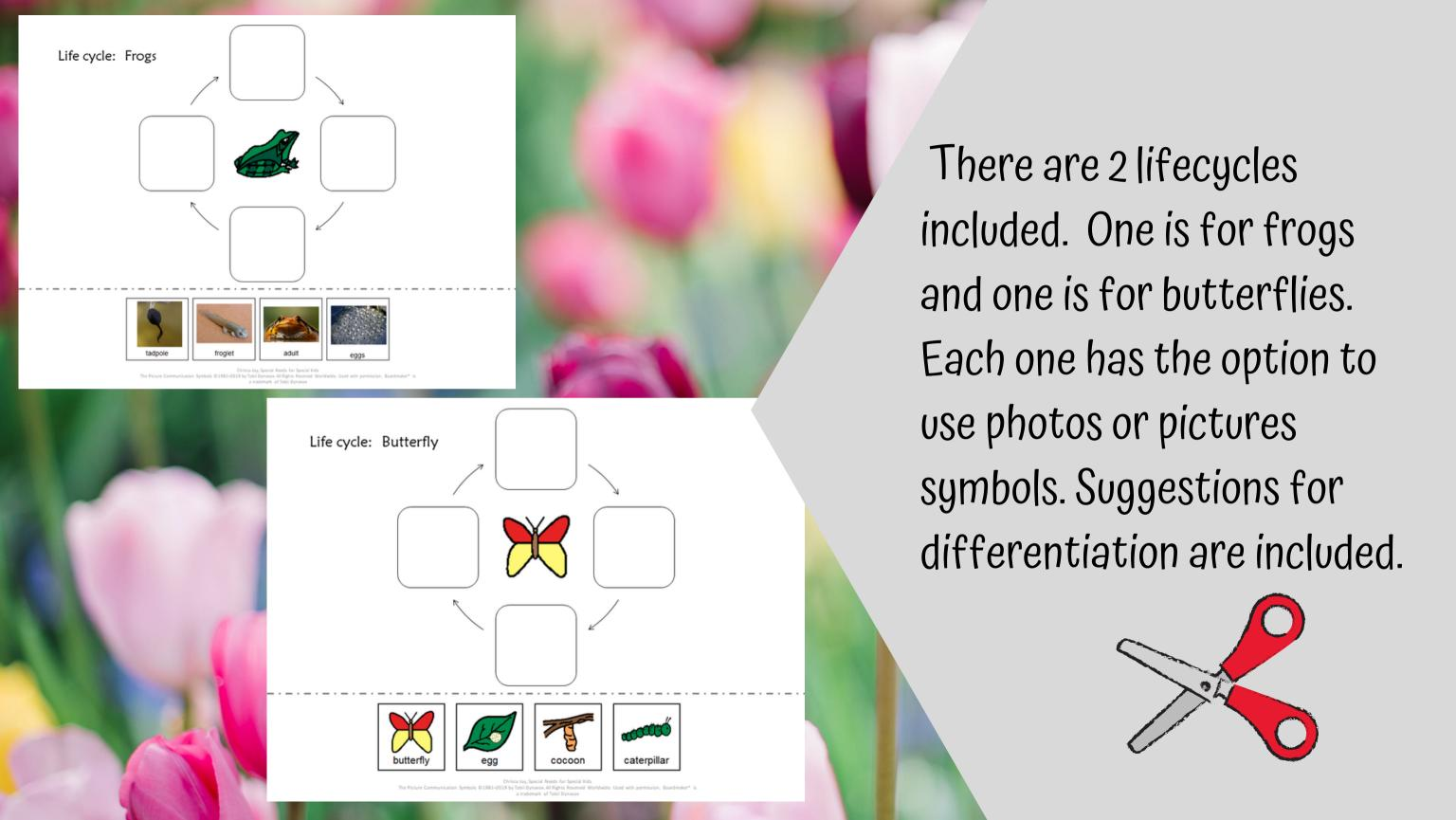







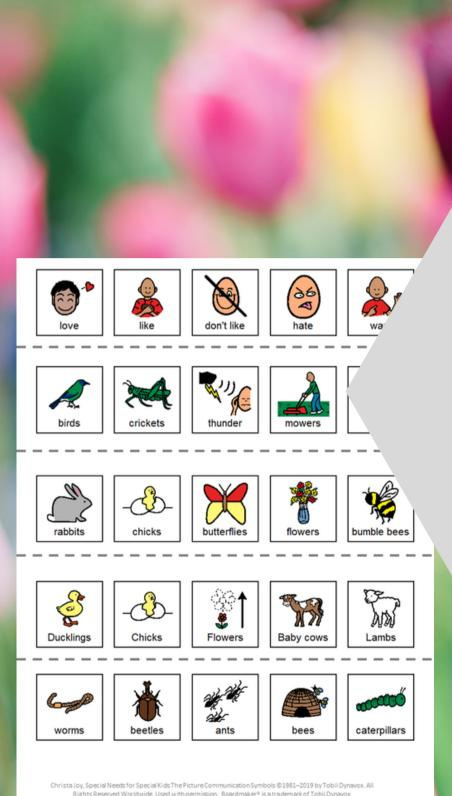






Busy Spring





Students will write a story about the signs of Busy Spring. This is an errorless activity that allows students to write their own story independently.





