

INCLUDES GOOGLE SLIDES

SPECIAL ED



This unit was created with this guy in mind. He has autism and an intellectual disability. He is a nonreader, and loves a good story. With some support he is able to do this unit, and enjoys the challenge. He is my tester!!

Table of Contents

Worksheet pages	Title-
4-37	Types of Style
38-40	Vocabulary board
41-49	Vocabulary cards
50-66	Vocabulary cards cut and paste
67-72	Circle map
73-83	Sorting activities
84-93	Writing prompts
94-106	Sudoku puzzle
107-108	Wordsearch
109-114	Cloze worksheets
115-132	Assessments
133-134	Terms of Use

In a separate files there are:

- lesson plan
- 20 extra types of style scenarios
- voice recorded PowerPoint
- Directions and links to digital activities

Christa Joy, Special Needs for Special Kids The Picture Communication Symbols © 1981–2018 by Tobii Dynavox. All Rights Reserved 2 Worldwide Liced with permission Boardmaker® is a trademark of Tobii Dynavox

bergent

This unit has 12 days of activities that will guide students through how to identify the type of style the author is using.

The unit is separated into 2 files, one in color and one in black and white.

AA / 4 Type of Style Lesson Plan

Preparation

1

- · Print out a vocabulary board for each student to use throughout unit o Laminate or place in page protector
- Book

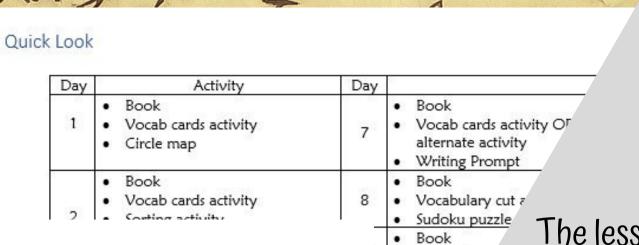
- Print out, laminate, and bind
- OR your students can listen to the pre-recorded version

Day 7

- Vocabulary cards
 - Print out a set of cards onto cardstock and laminate
 - Make one set for each student and bne for the teacher to use in I Spy games

Preassessment (do day 1 before starting lesson)

- Choose the form of the
- Give the assessment to
- 1 car grow



devices

 I cannot emphasize enc growth, this preassessm 	Activity	Notes	Materials	 Vocabula Word set
 Color Coding: this is a activity. Outline or col the corresponding pictu task. 	Read or listen to a recording of the book (10 minutes)	 Read through the story, asking lots of questions Continue to make connections between book and vocabulary board 	 Book Vocabulary board 	Book Vocab alterr Clc
 a. For more info, r https://specialne differentiation/ b. I also have a blo https://specialne <u>3-ways-easily-an</u> 2. Make you own copies yesterday. For that rea a. I often complete that I could use b. My copies were more support or work. 3. Options for Use. Turn laminating and adding 	Vocabulary cards <mark>Bean Bag</mark> <mark>Toss</mark> (10 minutes)	 Glue the cut apart symbols to the paper plates (one on each plate) Arrange them around the room Students toss the bean bag trying to get it to land on a paper plate o Students retrieve the paper plate and share the vocabulary card they retrieved 	 Vocabulary cards Vocabulary cards cut apart Small paper plates (you can also use pieces of construction paper) Bean bags 	• • •
	Scenario card practice (10 minutes)	 As a group, go over some of the scenario practice cards (included in separate file) Make connections to the book 	 Set of style cards (1 @student) Scenario cards 	11
Writing prompt (10 minutes) Sharing (10 minutes)	 Complete one of the writing prompts. Students can do more than one if desired These are errorless Can make more than one story 	 Writing prompt Scissors Glue 	ma	
		 Each student shares their story with the group using the communication method of their choice 	 Completed story Communication 	ri

- Overall tips for teaching students with significant needs
- each day
- Detailed instructions on how that day's lesson should run

The lesson plans contain:

- A quick look at what you will do



10

in group discussions.

This unit comes with a vocabulary board.

- Vocabulary boards are great for ALL students to assist with
- participation and engagement

Tips on how to use in the unit!!

Let's talk about narrative style first. In this type of style, the writer is telling the story through a main character.



Expository style is the opposite of persuasive style. With persuasive style of writing, the author is trying to convince the reader of something.

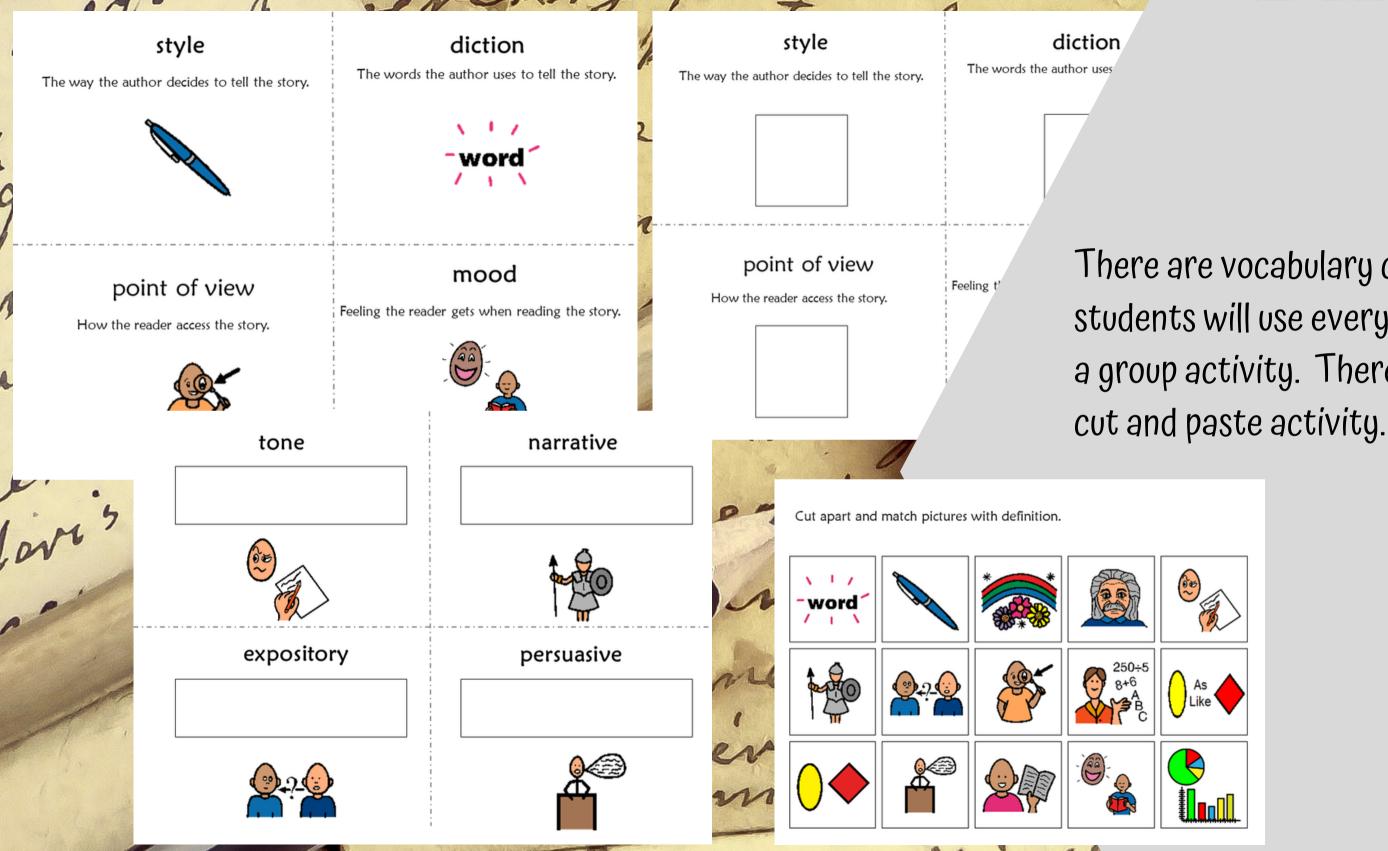


pages and goes through the USe.

don't have to print it out.)

There is a book with this unit using simple text and photos. It is 34 different types of styles authors


It comes in a PowerPoint version as well as a movie/mp4 file (so you



There are vocabulary cards students will use every day for a group activity. There is also a

Errorless version

Cut apart pictures and place in circle map about the different types of style and characteristics of each.



szv m

diction

Cut apart pictures and place in circle map **ONLY IF** they relate to style.



descriptive

expository

Christa Joy, Special Needs for Special Ki The Picture Communication Symbols © 1981–2019 by Tobii Dyr Worldwide. Used with permission. Boardmaker® is a trade



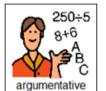
Circle maps ar students to see olance. There

- One is errorless
- One has wrong answers mixed in students will have to set aside

There is 1 circle map on style.

- Circle maps are a great way for
- students to see the concept at a glance. There are 2 versions:

Sort the characteristics and examples on the next page into those that are argumentative vs descriptive styles.



use statistics

type of style

try to change reader's mind

reader in story



uses anecdotes

lost of adjectives

₩

senses

of styles. Suggestions for are included.

baracre

Christa Joy, Special Needs for Special Kids The Picture Communication Symbols @1981-2021 by Tobii Dynavox. All Rights Reserved Worldwide. Used with permission. Boardmaker® is a trademark of Tobii Dynavox

Like

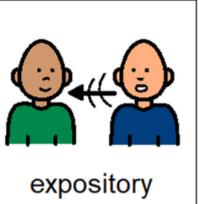
uses similes


uses testimonials

There are 3 sorting activities that compare different types differentiation and answer key

Make a set for each student







1

3





Christa Joy, Special Needs for Special Kie nmunication Symbols © 1981–2019 by Tobii Dyna



It was the first day of school. The kids were nervous but excited, so were the teachers. Jilly was the most nervous of all. This was a new school for her. Her family moved from Chicago this summer. It would be a whole new experience for her.

Fall is the best season. Fall has t' temperate days to be outsid means it is not too hot and cool. On average, 75% of fall are temperate. Halloy fall and is the best holid Thousands of kids dress and go door to door coll of candy.

It was a hot and humid day outside. No one really wanted to play. The blacktop felt like 100 degrees. But Joe could not stay in his claustrophobic room another minute. He had to get some fresh air, or he would just die. He didn't care it was blistering hot out. It was like walking on the surface of the sun, and it was the best feeling ever.

Dolphins live in the ocean. T. actually are not fish at all but a. mammals. They have lungs and ne to come to the surface to breathe. Dolphins are very social animals and ar often found in groups called pods. They communicate with a complex series of clicking that can be heard for miles under the water.


There are 20 scenarios included to practice identifying different types of style. There are also large picture cards to use for a group activity described in the unit.




There are 3 writing prompts included, one for narrative style, expository style, and persuasive style. These are errorless activities

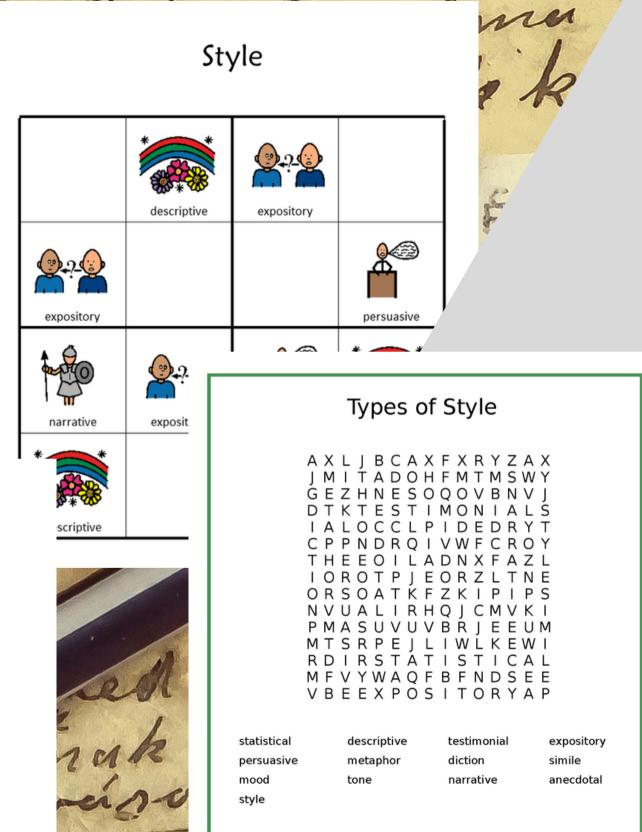
Style

AMI



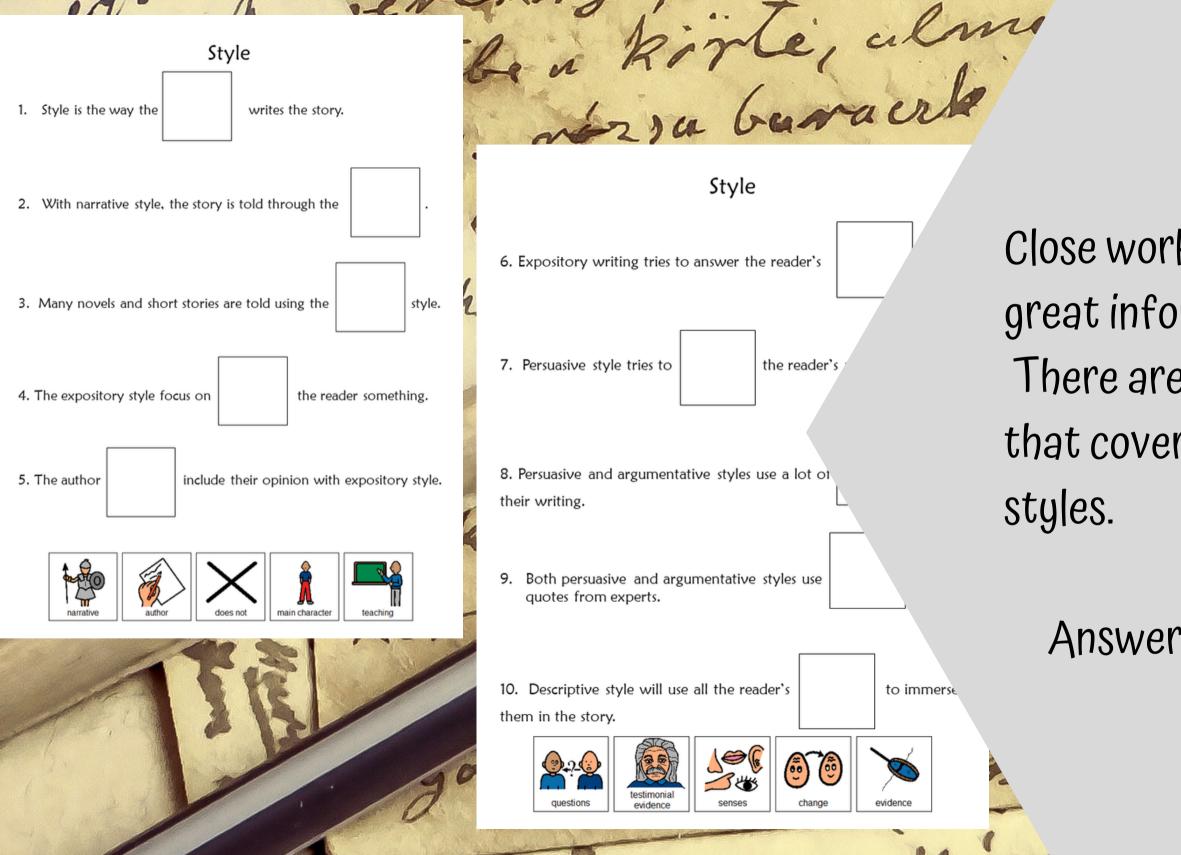
Place the following images in the empty squares on the previous page, completing the sudoku puzzle.





BAA WA

There are vocabulary puzzles for students to review the new vocabulary introduced in the unit.



Close worksheets are a great informal assessment. There are two worksheets

that cover the types of

Answer key included.

Version 1

1. Which style immerses the reader into the story using all 5 senses?





2. What type of evidence uses interviews and personal stories?

Ĩ∎₀∩ſ

argumentativ

lescrintiv

narrative



0 191



3. Harry Potter is an example of which type of style?





4. A cookbook would be an examp



5. Which type of style has the goal mind?



Christa Joy, Special Ne The Picture Communication Symbols @1981-Worldwide. Used with permission. Board





- 1. Which style immerses the reader into the story using all 5
 - senses?

- Persuasive A. Descriptive Β.
- expository
- 2. What type of evidence uses interviews and personal stories?
 - A. Anecdotal
- B. Statistical
- C. Testimonial
- 3. Harry Potter is an example of which type of style?
 - A. Expository
 - B. Argumentative C. Narrative
- 4. A cookbook would be an example of what kind of style?
 - A. Narrative
 - B. Descriptive
 - C. Expository
- 5. Which type of style has the goal to change the reader's mind?
 - A. Persuasive
 - B. Narrative
 - C. Descriptive
- Which type of style does not involve the opinion of the author?
 - Narrative
- Persuasive
- argumentative


Christa Joy, Special Needs for Special Kids The Picture Communication Symbols @1981-2019 by Tobii Dynavox, All Rights Reserved Worldwide, Used with permission, Boardmaker® is a trademark of Tobii Dynavo

Version 2

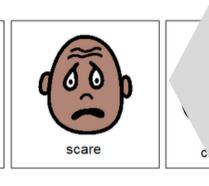
descriptive

Print onto cardstock or mount on index cards. Cut pictures apart and show student answer choices for each question.





Version



Christa Joy. Special Needs for Special Kids Communication Symbols @1981-2019 by Tobil Dynavox. All Rights Reserved de. Used with permission. Boardmaker® is a trademark of Tobii Dynavo



Finally, there is a 10question assessment. It comes in 3 versions with pictures and one that is traditional multiple choice.

Answer key included.

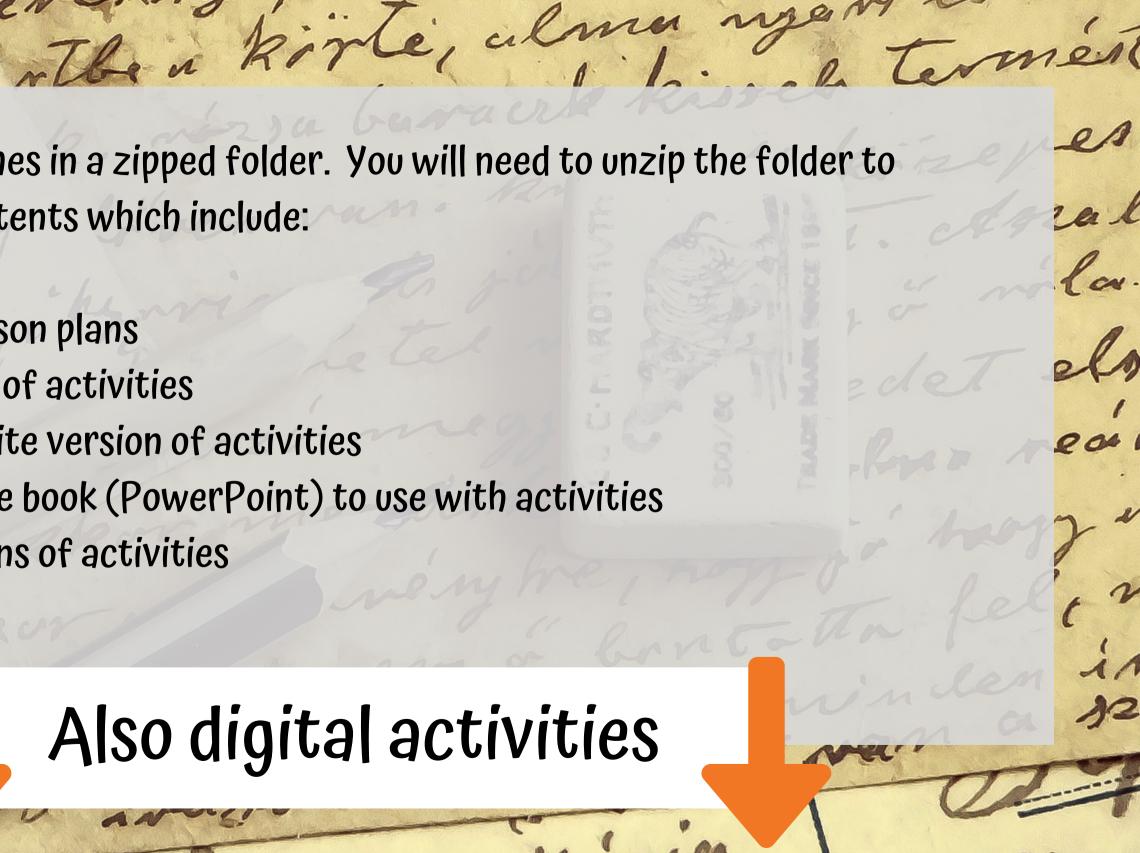
This resource comes in a zipped folder. You will need to unzip the folder to access all the contents which include:

- 12 days of lesson plans
- Color version of activities
- Black and white version of activities

1-LN "

- Types of Style book (PowerPoint) to use with activities
- Digital versions of activities

Also digital activities



Watch the movie on Types of Style

11

Leveren

The goal of **descriptive** writing is to capture every detail of a situation. It tries to immerse the read in the story, so they feel like they are there.

somker mi

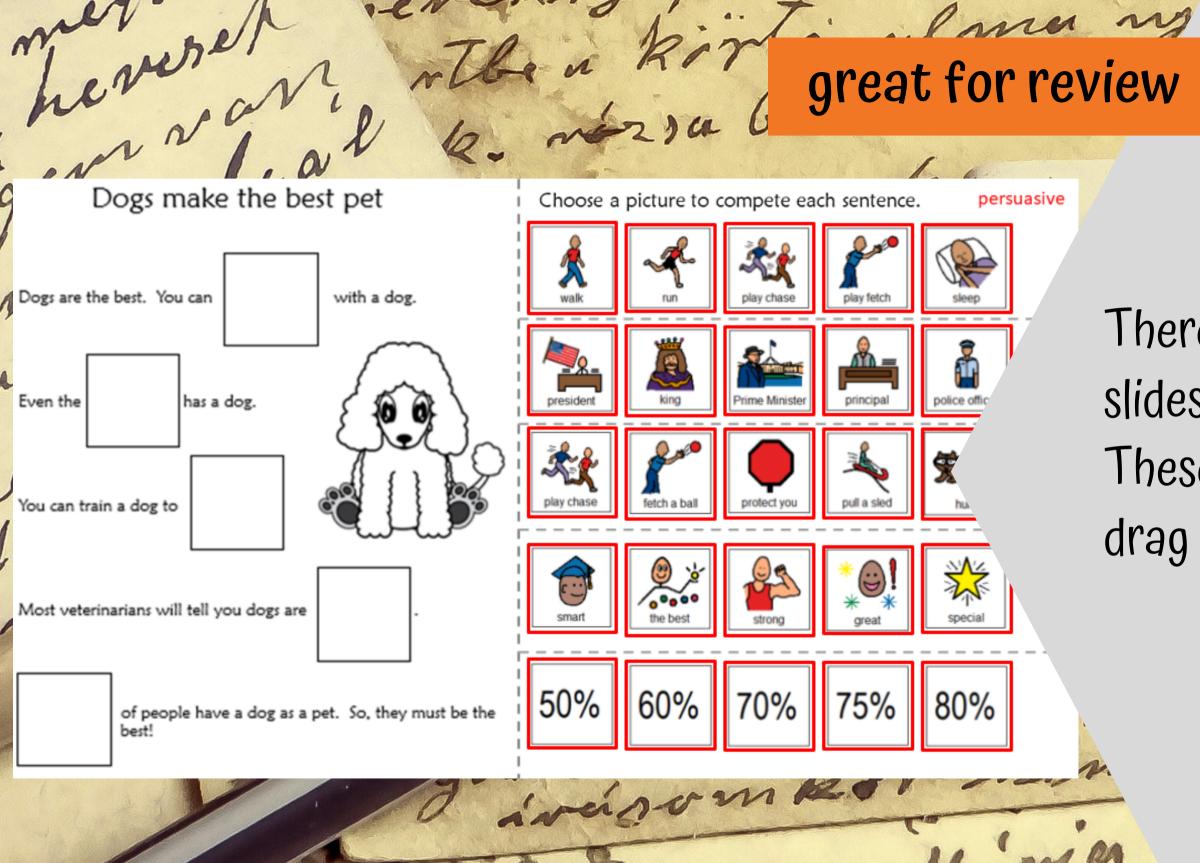
rtben kirle, almang



This unit also has 34 google slides. This includes a movie version of the book.

great for review

ma ng



There are 2 sets of slides (17 in each set). These are click and drag activities.


perfect for every learning level

.. T. Care no





Sort the following characteristics into the correct column. If you are not sure, place it on the middle line.



Christa Joy, Special Needs for Special Kids The Picture Communication Symbols @1981-2019 by Tobii Dynavox. All Rights Reserved Worldwide. Used with permission. Boardmaker® is a trademark of Tobii Dynavox

The second set is differentiated using color. They have students click and drag pictures to manipulate.

SAVE MONEY AND GET THIS UNIT AS PART OF THE STORY ELEMENTS BUNDLE

10

CLICK HERE -1

indre ev zor Shim

