





Special Needs for Special Kids

LITERACY UNIT

ALSO INCLUDES GOOGLE SLIDES

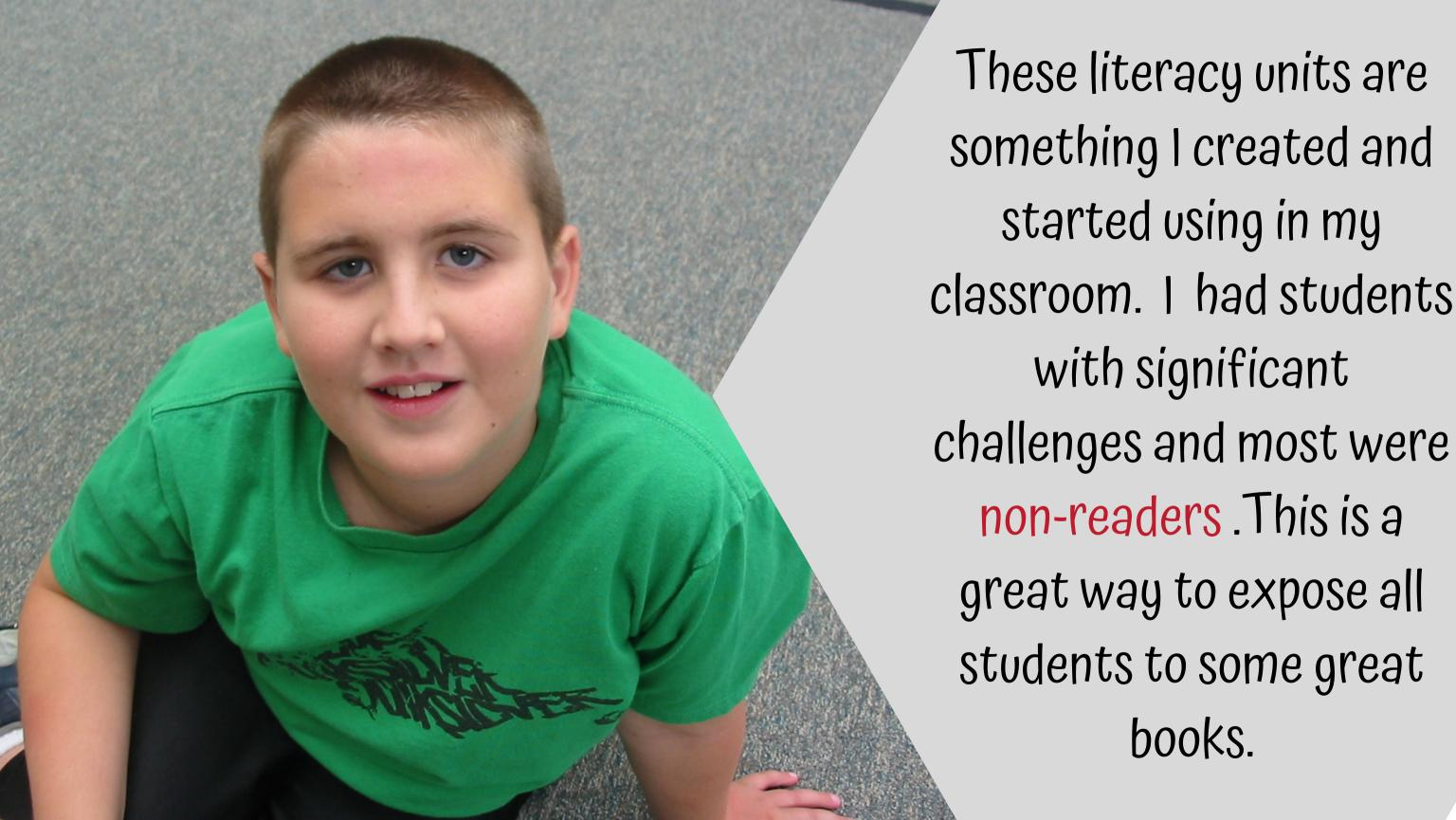


Table of Contents


Pages	Activity
4-7	Vocabulary board
8-12	Circle map: what we learn in school
13-16	Sorting: things you do and don't have to do
17-21	Matching what you learn in each class
22-25	What are you willing to practice?
26-29	Writing prompt: What if?
30-31	Terms of Use

In a separate file you will find:

· Directions and links to digital activities

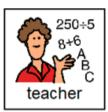
This unit has 5 activities to go with this book to last a full week of instruction.


There are 2 separate files, one in color and one in black and white.

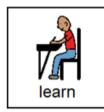








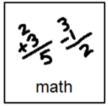




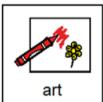











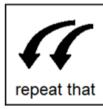






















Christa Joy, Special Needs for Special Kids

The Picture Communication Symbols © 1981–2022 by Tobii Dynavox. All Rights Reserved
Worldwide. Used with permission. Boardmaker® is a trademark of Tobii Dynavox

This unit comes with a storyboard.

Storyboards are great for ALL students to assist with participation and engagement in group discussions.

Tips on how to use in the unit!!

Errorless version

Cut apart pictures and place in circle map about some things you can learn in school.













Christa Joy, Special Needs for Special Kids

The Picture Communication Symbols @1981-2022 by Tobii Dyna Worldwide, Used with permission. Boardmaker® is a tradem:











Cut apart pictures and place in circle map ONLY IF they are things you would probably learn in school.
































There is a circle map showing things you learn in school. There is an option that only has correct answers and one that has wrong answers mixed in.



What are some things you are willing to practice until you get better at it?

Ch an



Christa Joy, Special Needs for Special Kids


The Picture Communication Symbols @ 1981–2022 by Tobii Dynavox. All Rights Reserved
Worldwide. Used with permission. Boardmaker® is a trademark of Tobii Dynavox.

Choose from the pictures below or come up with your own answers.

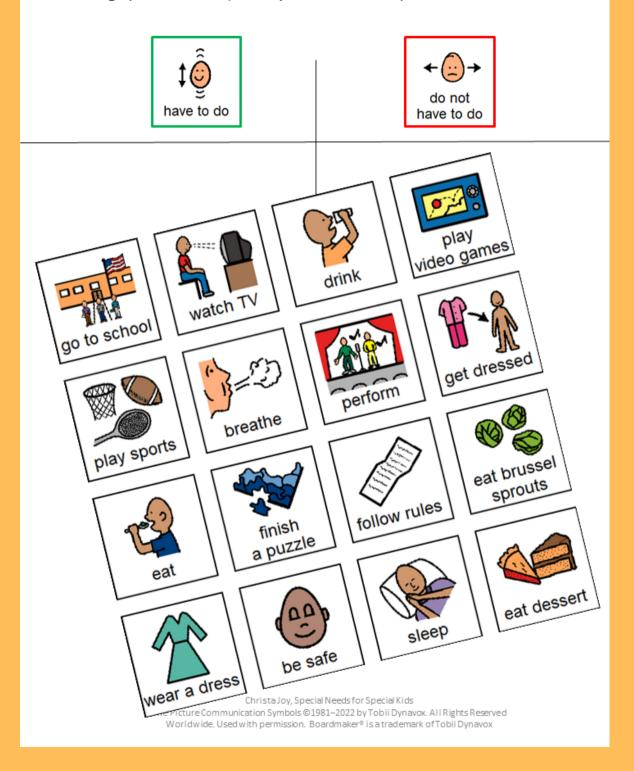


shooting baskets

Students will complete a picture map showing all the things they would be willing to practice. This is an errorless task.



Sort things you have to (should) do and those you do not have to do.



There is a sorting activity. Students will sort things you have to (should) and do not have to do. There is a suggestion for differentiation included.



Draw a line matching what you think the pigeon would likely learn in each class.























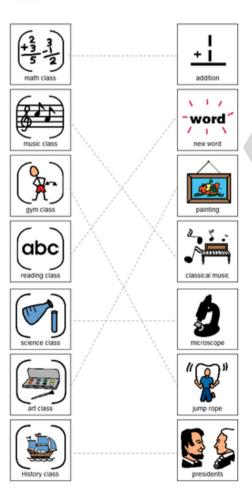






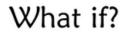
Christa Joy, Special Needs for Special Kids
The Picture Communication Symbols © 1981–2022 by Tobii Dynavox. All Rights Reserved
Worldwide. Used with permission. Boardmaker® is a trademark of Tobii Dynavox

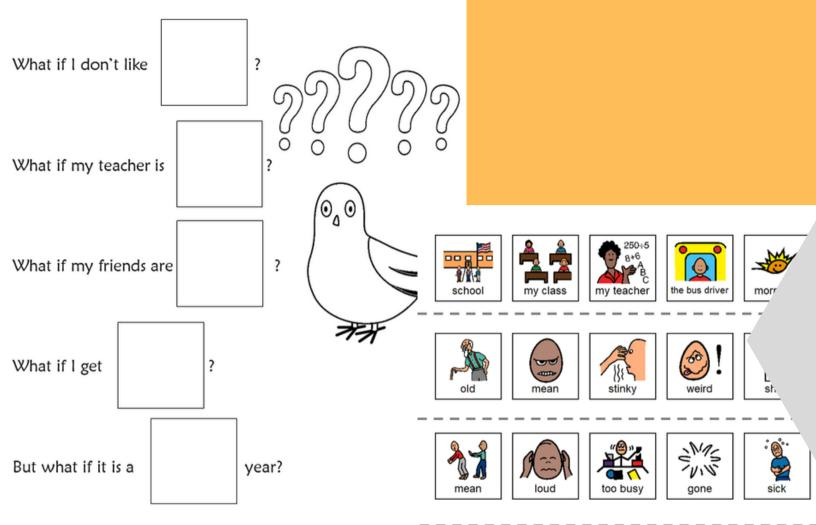
Trace each line matching what you think the pigeon would likely learn in each class.



Students will match what students are likely to learn in different classes. There is a differentiated version included with dashed lines for students to trace.

Christa Joy, Special Needs for Special Kids
The Picture Communication Symbols © 1981–2022 by Tobii Dynavox. All Rights Reserved
Worldwide. Used with permission. Boardmaker® is a trademark of Tobii Dynavox





Students will write their own story about what if? They can pretend they are someone or something else if they would like. This is an errorless activity that allows students to write their own story independently.

 $Christa Joy, Special Needs for Special Kids The Picture Communication Symbols @1981-2020 by Tobii Dynavox. All Rights Reserved Worldwide. Used with permission. Boardmaker <math>^{\circ}$ is a trademark of Tobii Dynavox.













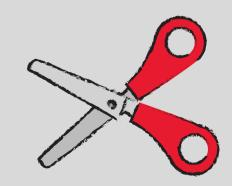













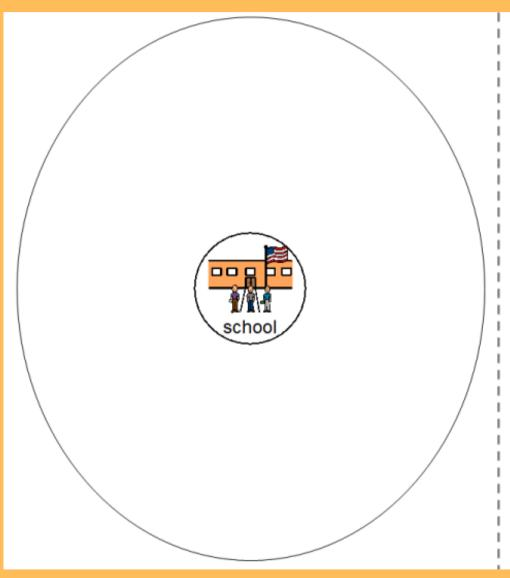
Listen to the story read aloud



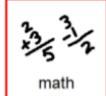
There is a video of the book read aloud. This is a video from YouTube.



Great for review



Place the pictures in circle map showing some things most people learn in school.




















There are digital versions of the activities included. Students click and drag the answers.

Christa Joy, Special Needs for Special Kids
The Picture Communication Symbols @1981–2019 by Tobii Dynavox. All Rights Reserved
Worldwide, Used with permission, Boardmaker® is a trademark of Tobii Dynavox

Perfect for every learning level



Match what you think you would learn in each class.















There are 2 sets, one that includes differentiation shown here.

Christa Joy, Special Needs for Special Kids
The Picture Communication Symbols © 1981–2019 by Tobii Dynavox. All Rights Reserved
Worldwide. Used with permission. Boardmaker® is a trademark of Tobii Dynavox

This resource comes in a zipped folder. You will need to unzip the folder to

access all the contents which include:

- Activities in color
- Activities in black and white
- Links and directions to digital activities





Save money and get this part of my Back to School Literacy Bundle.

